

#### Message from the School

Briya's mission is to strengthen families through culturally responsive two-generation education. Families enroll in the school together: parents study English for speakers of other languages, digital literacy, and child development while their children receive a high-quality early education in dual-language, project-based PreK classes. Briya offers a high school diploma for students in its highest-level English class and training for Medical Assistant and Child Development Associate credentials.



Ward 5

**\** (202) 797-7337

#### **School Instructional Hours**

Monday: 09:00 AM - 09:00 PM **Tuesday:** 09:00 AM - 09:00 PM Wednesday: 09:00 AM - 09:00 PM Thursday: 09:00 AM - 09:00 PM Friday: 09:00 AM - 03:00 PM

### **Total Students (2021-22 Ever-Enrolled):**

1069

**Total Teachers: 45** 

**Total School Leaders: 12** 

Grades Served: PK3, PK4, Adult

**Principal:** Christie McKay

Title-I Status: No

Local Education Agency (LEA): Briya PCS

**School Uniforms Required: No** 

Bus Line(s): 60, 64, 80, E2, E3, E4, F6, K2, K6, K9, R1,

R2

Metro Line(s): Fort Totten **Before Care Offered: No** 

After Care Offered: No

### **School Program Information**

**Blended Learning** 

Career and Technical

Education

Dual Lang/Lang. **Immersion** 

### **Parent Organization**

**Parent Organization Offered: Yes** 

Parent Organization Contact: Stephanie

Mintz (smintz@briya.org)

**Parent Organization Website: Not Provided** 

### Extracurricular & **Enrichment Activities**

Wellness Sessions

Parent Support Groups

**Know Your Rights Sessions** 

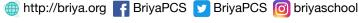
Briya Voices for All Advocacy

Group

Student Ambassadors

Student Council







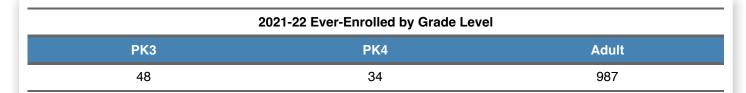


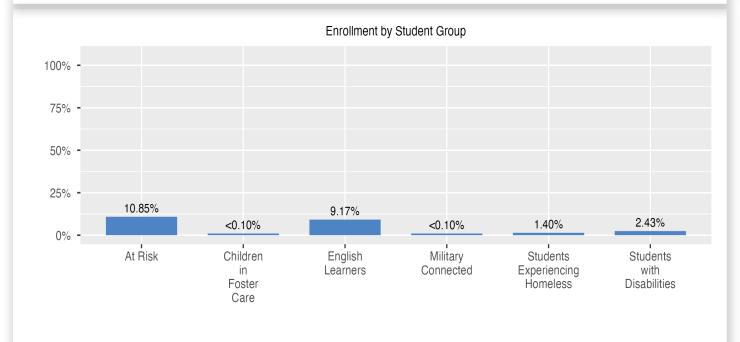


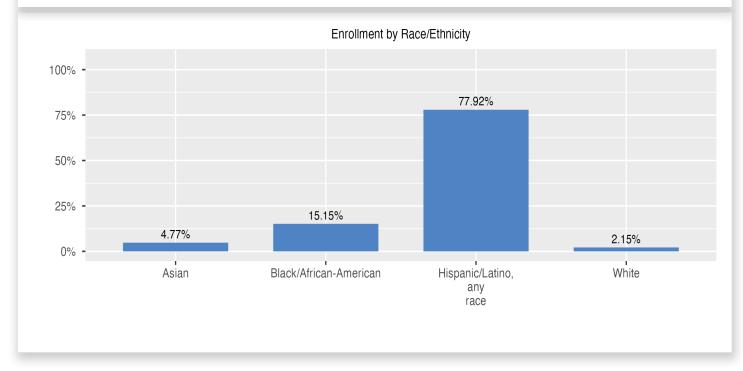


#### **School Enrollment**

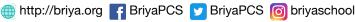
The ever-enrolled count is the total number of students who are enrolled at any point during the school year; a student who attends a school for one day or 180 days is counted the same way. For this reason, the ever-enrolled count will always be larger than the audit count.











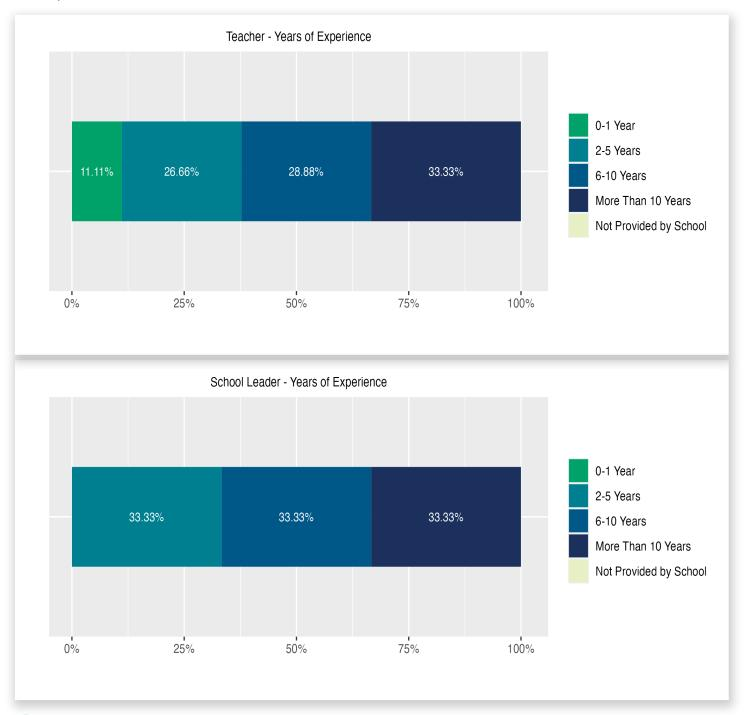






#### Teacher and School Leader Data

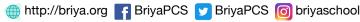
This page includes information about teacher experience levels in DC Public Schools and public charter schools. For DC Public Schools, it also includes information about credentialed and in-field teachers.



### School Safety and Discipline

Information about discipline and school safety in DC, in accordance with the U.S. Department of Education's Civil Rights Data collection, including suspensions and expulsions for students, school related arrests, reported incidents of violence, bullying, and harassment are available in the OSSE Discipline report and data files (https://osse.dc.gov/page/data-and-reports-0).





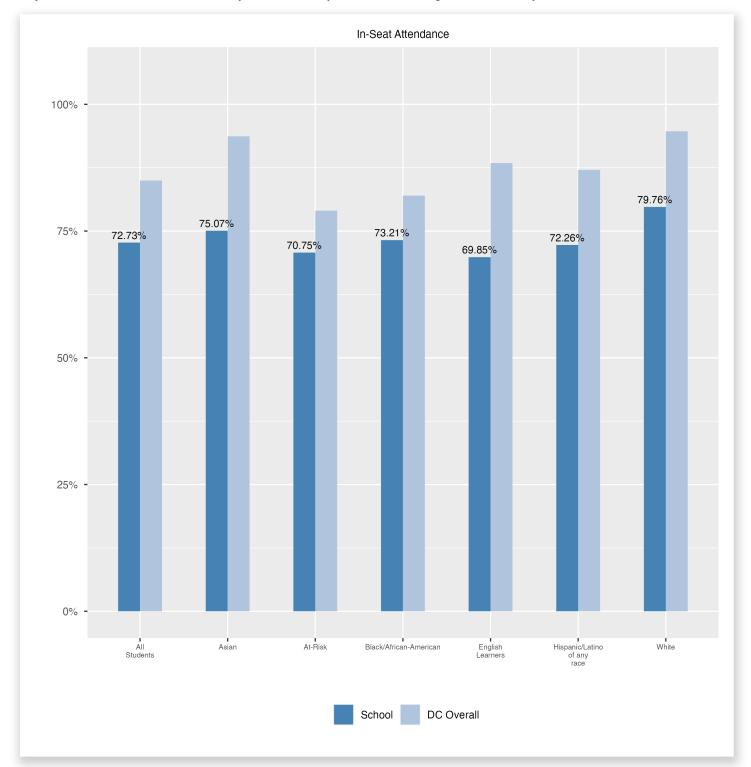






### **Attendance**

Review information on attendance below, including in-seat attendance for all students (there is a separate measure of attendance for pre-K students, since pre-K is not compulsory), and the percentage of students chronically absent, meaning that they miss at least 10% of the school days for which they are enrolled throughout the school year at the school.







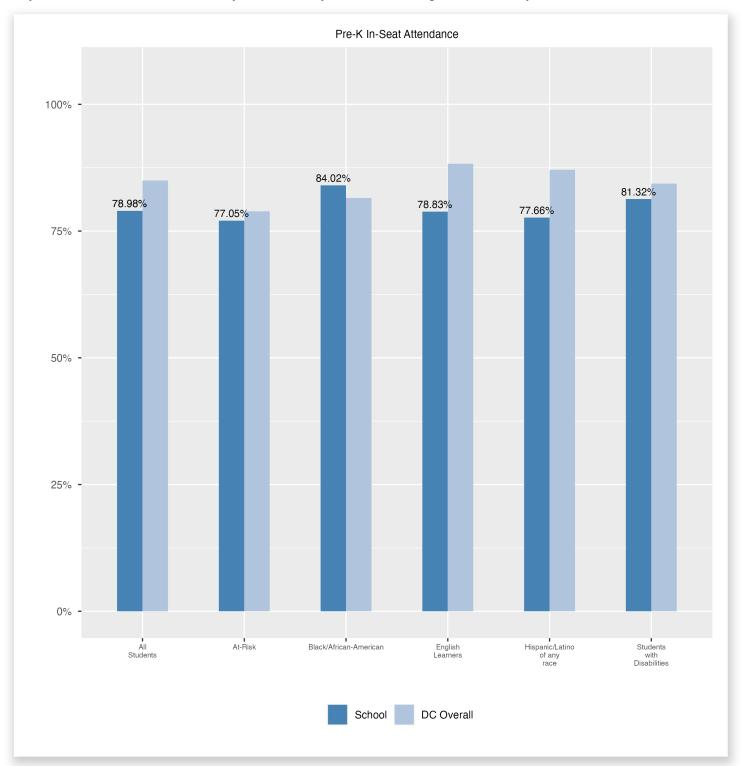




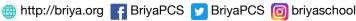


## Pre-K In-Seat Attendance

Review information on attendance at the school. This includes in-seat attendance for all students (including a separate measure of attendance for pre-K students, since pre-K is not compulsory), the percentage of students chronically absent, meaning that they miss at least 10% of the school days for which they are enrolled throughout the school year at the school.













### Student Enrollment Changes

Explore information on how much the population at the school changes throughout the year or from year to year. It shows information about changes in enrollment, including whether students leave or enter the school mid-year, and whether eligible students choose to re-enroll in the school.

